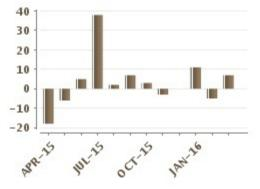


			1	MARKET T	RENDS FOR 95825
	No P	hoto		12 MON	ITH LISTING PRICE (
	Δναί	lable		40 1	-
	πναι			30 -	
	<u> </u>			20	
	202 HART	NELL PL,			
S	SACRAMEN	O, CA 9582	5	10	
~				0 -	
Ľ		SULLY ROBERT	JJK	-10	
	-	ATHRYN H		-20	
Pho	one Number:			4	6 6
Maili		02 HARTNELL	PL,	27	NY IN
		ACRAMENTO,		ps.	Nº OC
		A 95825			
	G INFORMATI	ON		DAYS C	ON MARKET
	t Listing Status				
	2 Months			OPEN LE	STINGS CLOSED LISTING
	t Listing Price			100	
	I Listing Price				×
Listing				75	man 1
Listing				50 -	\sim
Distres	n Market			25 -	
	ATED VALUE			100	
Averag		\$318,417		0 -	
High	C	\$347,074		Y	19 19
Low		\$289,759		Sec	In oc
LOCAT		φ200,100		1.00	
County		SACRAMEN	то		
Census		005401		SALES	& FORECLOSURES
		CAMPUS		SALES	FORECLOSURES (REOs)
Subdivi	sion	COMMONS	03-1	75 1	
Map Re	eference	55-C6			100 100
APN		295-0290-02	1-000	50	
APN		0			
SITE				25 -	
Land U	se	PUD			
Zoning		R-1A-R			4
Lot Size	-	1,742 Sq.Ft		22	WEIS
School	District	SAN JUAN		Par	lp.
-	ACTERISTICS				
Year Bu		1972		- SALES	& LISTINGS
Bed / B		3/3		2000000000000000000	
Living A		1,613 Sq.Ft		SALES	LISTINGS
Garage		2			
	ce / Pool	Yes /		50 -	1m
-	MARKET SALE			25	YY
	ling Date	12/08/2000		0	
Sale Pr		\$180,000		4	4
Sale Da		12/01/2000		an	NY
Sale Ty	-	FULL		PL	lp.
Assess	sed Value	\$225,668			

ARKET TRENDS FOR 95825



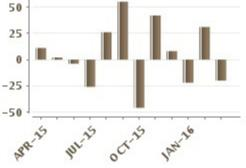


RKET



00-15 \$ 121-16

12 MONTH SALES PRICE(% CHANGE)

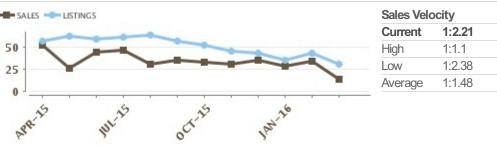


MEDIAN SALES & LISTING PRICES





INGS



\$2,738

Tax Amount





NEARBY LISTINGS										
#	Status Type	Address	List Date / Price	DOM	\$/SqFt	Beds Baths	Garage Pool	GLA Lot Size	Age	Dist.
S		202 HARTNELL PL, 95825			\$112	3	2	1,613 1,742	44	0
1	Pending	167 HARTNELL PL, 95825	02/01/2016 \$375,000	76	\$215	2	2 Yes	1,743 1,742	41	0.1
2	Pending	506 HARTNELL PL, 95825	02/17/2016 \$374,950	60	\$232	3	2 Yes	1,613 1,742	44	0.156
3	Pending	141 HARTNELL PL, 95825	03/10/2016 \$370,000	38	\$214	3	2 Yes	1,730 1,742	42	0.157
4	Active	125 HARTNELL PL, 95825	03/18/2016 \$407,950	30	\$237	3	2 Yes	1,721 1,742	42	0.179
5	Pending	507 ELMHURST CIR, 95825	03/18/2016 \$355,000	30	\$242	2	2 Yes	1,469 3,049	40	0.266
6	Pending	742 COMMONS DR, 95825	01/28/2016 \$375,000	80	\$229	3	1 Yes	1,638 3,485	50	0.285
7	Active	802 COMMONS DR, 95825	02/24/2016 \$365,000	53	\$222	2	1 Yes	1,643 3,049	50	0.311
8	Pending	840 COMMONS DR, 95825	03/14/2016 \$380,000	34	\$231	2	1 Yes	1,643 3,049	50	0.348
9	Active	873 COMMONS DR, 95825	03/18/2016 \$335,000	30	\$187	2	1 Yes	1,788 3,485	47	0.417
10	Pending	407 DUNBARTON CIR, 95825	01/20/2016 \$399,000	88	\$228	2	2 Yes	1,748 2,178	40	0.428

LEGEND: R (REO) S (REO SALE) A (AUCTION PENDING) Y (PRE-FORECLOSURE/DEFAULT) SS (SHORT SALE) FR (FOR RENT)

,,

Copyright © 2016 CoreLogic, Inc. All Rights Reserved.

Listing and Market Activity Report | Page 2 of 5 CoreLogic



,,



COMPARABLE SALES											
#	Source Type	Address	List / Sale Date	List / Sale Price	DOM	\$/SqFt	Beds Baths	Garage Pool	GLA Lot Size	Age	Dist.
S	PR	202 HARTNELL PL, 95825	12/01/2000	\$180,000		\$112	3	2	1,613 1,742	44	0
1	SACM	2201 L ST, 95816	11/04/2015 12/10/2015	\$529,000 \$570,000	36	\$332	2	1 No	1,718 1,825	23	3.307
2	PR	2201 L ST, 95816	11/04/2015 12/04/2015	\$529,000 \$570,000		\$373	2	2	1,528 1,823	23	3.307
3	SACM	612 13TH ST, 95814	08/28/2015 11/20/2015	\$499,900 \$495,000	84	\$277	3	2 No	1,788 2,252	16	3.971
4	SACM	2318 FALLWATER LN, 95608	10/10/2015 02/17/2016	\$270,000 \$265,000	130	\$170	3	2 No	1,559 4,064	22	5.106
5	PR SS	2318 FALLWATER LN, 95608	10/10/2015 02/09/2016	\$270,000 \$265,000		\$170	3	2	1,559 4,063	22	5.106
6	SACM R _M	4816 COURTLAND LN, 95608	11/09/2015 01/14/2016	\$185,000 \$190,321	66	\$165	2	2 Yes	1,154 3,981	26	5.593
7	PR <mark>S</mark>	4816 COURTLAND LN, 95608	11/09/2015 01/07/2016	\$185,000 \$190,500		\$163	2	2	1,170 3,981	26	5.593
8	SACM	2721 HOFFMAN WOODS LN, 95608	10/02/2015 11/17/2015	\$215,000 \$215,000	46	\$169	2	2 No	1,273 2,714	26	5.742
9	PR	4253 TAYLOR ST, 95838	03/03/2016 03/29/2016	\$164,900 \$155,000		\$98	3	2	1,588 1,307	25	5.752
10	SACM	573 SAMUEL WAY, 95838	10/23/2015 01/08/2016	\$154,950 \$155,000	77	\$98	3	2 Yes	1,588 1,307	25	5.801
11	PR	573 SAMUEL WAY, 95838	10/23/2015 12/28/2015	\$154,950 \$155,000		\$98	3	2	1,588 1,307	25	5.801
12	SACM	549 SAMUEL WAY, 95838	04/09/2015 03/28/2016	\$135,000 \$140,000	354	\$88	3	2 Yes	1,588 1,307	25	5.812
13	PR SS	549 SAMUEL WAY, 95838	04/09/2015 03/22/2016	\$135,000 \$140,000		\$88	3	2	1,588 1,307	25	5.812
14	PR	7594 SUNMORE LN, 95828	01/11/2016 03/16/2016	\$160,000 \$155,000		\$136	2	2	1,137 3,807	22	5.914
15	SACM	7227 KALLIE KAY LN, 95823	09/09/2015 11/30/2015	\$172,500 \$172,500	82	\$118	3	2 Yes	1,463 1,708	23	6.112
16	PR	7227 KALLIE KAY LN, 95823	09/09/2015 11/24/2015	\$172,500 \$172,500		\$118	3	2	1,463 1,708	23	6.112
17	SACM R _M	7325 SUNWAY LN, 95828	12/28/2015 03/25/2016	\$167,900 \$162,000	88	\$126	2	2 Yes	1,282 3,994	26	6.126
18	PR S	7325 SUNWAY LN, 95828	12/28/2015 03/08/2016	\$167,900 \$162,000		\$126	2	2	1,282 3,995	26	6.126
19	SACM	7715 STOCKTON BLVD, 95823	09/14/2015 01/11/2016	\$149,900 \$125,000	119	\$73	3	2 Yes	1,721 1,699	24	6.163
20	PR SS	7715 STOCKTON BLVD, 95823	09/14/2015 12/22/2015	\$149,900 \$125,000		\$73	3	2	1,721 1,697	24	6.163

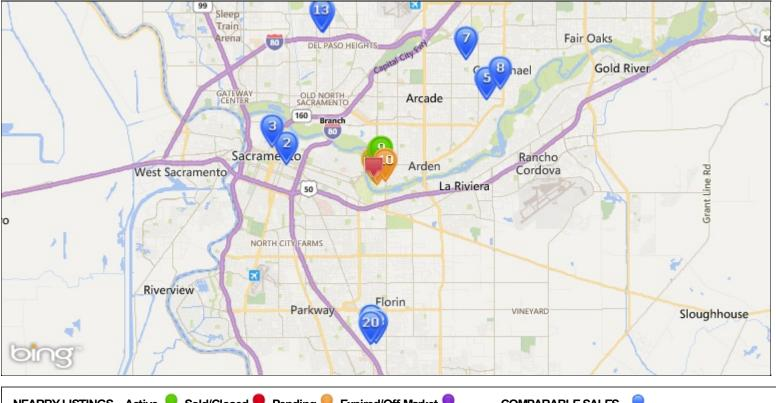
LEGEND: R (REO) S (REO SALE) A (AUCTION PENDING) Y (PRE-FORECLOSURE/DEFAULT) SS (SHORT SALE) FR (FOR RENT)



202 HARTNELL PL, SACRAMENTO, CA 95825



LISTING REPORT MAP



Sold/Closed 🛡 Pending 💛 Expired/Off Market NEARBY LISTINGS Active **COMPARABLE SALES**

NEARBY LISTINGS

1	167 HARTNELL PL, 95825
2	506 HARTNELL PL, 95825
3	141 HARTNELL PL, 95825
4	125 HARTNELL PL, 95825
5	507 ELMHURST CIR, 95825
6	742 COMMONS DR, 95825
7	802 COMMONS DR, 95825

- 8 840 COMMONS DR, 95825
- 9 873 COMMONS DR, 95825
- 10 407 DUNBARTON CIR, 95825

COMPARABLE SALES

1	2201 L ST, 95816	11	573 SAMUEL WAY, 95838	
2	2201 L ST, 95816	12	549 SAMUEL WAY, 95838	
3	612 13TH ST, 95814	13	549 SAMUEL WAY, 95838	
4	2318 FALLWATER LN, 95608	14	7594 SUNMORE LN, 95828	
5	2318 FALLWATER LN, 95608	15	7227 KALLIE KAY LN, 95823	
6	4816 COURTLAND LN, 95608	16	7227 KALLIE KAY LN, 95823	
7	4816 COURTLAND LN, 95608	17	7325 SUNWAY LN, 95828	
8	2721 HOFFMAN WOODS LN,	18	7325 SUNWAY LN, 95828	
	95608	19	7715 STOCKTON BLVD.	
9	4253 TAYLOR ST, 95838		95823	
10	573 SAMUEL WAY, 95838	20	7715 STOCKTON BLVD, 95823	

Copyright © 2016 CoreLogic, Inc. All Rights Reserved.

Listing and Market Activity Report | Page 4 of 5 CoreLogic





202 HARTNELL PL, SACRAMENTO, CA 95825

DISCLAIMER: AUTHORIZED USERS OF THIS REPORT MAY USE IT ONLY FOR RISK MANAGEMENT PURPOSES, AND NOT FOR MARKETING PURPOSES OR FOR ANY OTHER PURPOSE. RISK MANAGEMENT PURPOSES MAY INCLUDE ONLY THE FOLLOWING: ACTIVITIES RELATED TO IDENTIFYING, ASSESSING, EVALUATING AND/OR MONITORING RISKS ASSOCIATED WITH REAL PROPERTY TRANSACTIONS, INCLUDING FRAUD DETECTION AND PREVENTION, UNDERWRITING, CREDIT AND/OR PREPAYMENT RISK MANAGEMENT, ASSET MANAGEMENT, PORTFOLIO REVIEW. QUALITY CONTROL, DUE DILIGENCE, SERVICING SURVEILLANCE, OR PROPERTY VALUATION ESTIMATION AND VERIFICATION.

THE INFORMATION AND ESTIMATED VALUES CONTAINED IN THIS REPORT (COLLECTIVELY, THE "REPORT") DO NOT CONSTITUTE AN APPRAISAL OF ANY SUBJECT PROPERTY. THE REPORT DOES NOT INCLUDE A PHYSICAL OR VISUAL INSPECTION OF ANY SUBJECT PROPERTY OR AN ANALYSIS OF CURRENT MARKET CONDITIONS BY A LICENSED OR CERTIFIED APPRAISER. YOU ACKNOWLEDGE THAT THE CONDITION OF ANY SUBJECT PROPERTY AND CURRENT MARKET CONDITIONS MAY GREATLY AFFECT THE VALIDITY OF THE REPORT. YOU SHALL NOT USE THE REPORT IN LIEU OF A WALK-THROUGH APPRAISAL OR OTHER FORM OF APPRAISAL BY A CERTIFIED APPRAISER. THIS REPORT MAY BE BASED UPON DATA COLLECTED FROM PUBLIC RECORD SOURCES. THE ACCURACY OF THE METHODOLOGY USED TO DEVELOP THE REPORT, THE EXISTENCE OF ANY SUBJECT PROPERTY, AND THE ACCURACY OF ANY PREDICTED VALUE OR SCORES PROVIDED ARE ESTIMATES BASED ON AVAILABLE DATA AND ARE NOT WARRANTED. THE REPORT IS PROVIDED "AS IS" WITHOUT WARRANTY OF ANY KIND, EITHER EXPRESS OR IMPLIED, INCLUDING WITHOUT LIMITATION ANY WARRANTIES OF MERCHANTABILITY OR FITNESS FOR A PARTICULAR PURPOSE, OR WARRANTIES BASED ON COURSE OF DEALING OR USAGE IN TRADE. CORELOGIC DOES NOT REPRESENT OR WARRANT THAT THE REPORT IS COMPLETE OR FREE FROM ERROR, AND DOES NOT ASSUME, AND EXPRESSLY DISCLAIMS, ANY LIABILITY TO ANY PERSON OR ENTITY FOR LOSS OR DAMAGE CAUSED BY ERRORS OR OMISSIONS IN THE REPORT, WHETHER SUCH ERRORS OR OMISSIONS RESULT FROM NEGLIGENCE, ACCIDENT, OR OTHER CAUSE. CORELOGIC MAKES NO REPRESENTATIONS OR WARRANTIES ABOUT THE LEGALITY OR PROPRIETY OF THE USE OF THE REPORT IN ANY GEOGRAPHIC AREA. CUSTOMER SHALL NOT CONSTRUE THE REPORT AS A REPRESENTATION BY CORELOGIC AS TO THE CONDITION OF TITLE TO REAL PROPERTY. CUSTOMER ACKNOWLEDGES THAT THE REPORT MAY NOT INCLUDE ALL RECORDED CONVEYANCES, INSTRUMENTS OR DOCUMENTS WHICH IMPART CONSTRUCTIVE NOTICE WITH RESPECT TO ANY CHAIN OF TITLE DESCRIBED IN THE REPORT.

Copyright © 2016 CoreLogic, Inc. All Rights Reserved.

Listing and Market Activity Report | Page 5 of 5 CoreLogic

